## ITU-T / ATIS Workshop "Next Generation Technology and Standardization"

Las Vegas, 19-20 March 2006

# Ethernet OAM and Protection Switching

## Hiroshi Ohta Senior Research Engineer, NTT





- Reduced equipment costs
- Ethernet as a universal interfacing technology
- Can carry any protocol other than IP
- Recent improvement of bridges
  - High-speed IF (1G, 10G)
  - Long distance IF (-40km)
  - Advanced access capabilities (EFM)
  - More scalable bridges (802.1ad)
- o ... however, OAM capability was limited.





Alliance for Telecommunications Industry Solutions

What is OAM (Operation and Maintenance) functions?

### • OAM functions include:

- Defect detection
- Defect information notification
- Defect localization/isolation
- System protection
- Performance management
- o ... without these capabilities, it is almost impossible to provide "carrier-class" services
  o OAM is a "must" for carriers



ITU-T / ATIS Workshop "Next Generation Technology and Standardization" Las Vegas, 19-20 March 2006



Industry Solutions

o ITU-T SG13 consented in Jan. 2006 meeting:

- Y.1731 (Ethernet OAM)
- o ITU-T SG15 consented in Feb. 2006 meeting:
  - G.8031 (Ethernet protection)
  - G.8010 amendment 1 (Ethernet architecture)
  - G.8021 amendment 1 (Ethernet equipment)
- IEEE 802.1ag (CFM):
  - Draft 5.2, next TG ballot will be conducted soon





Alliance for Telecommunications Industry Solutions

- Y.1731 is a superset of IEEE 802.1ag
- o Both Y.1731 and IEEE 802.1ag specify
  - CC (Continuity Check): loss of connectivity defect detection
  - LB (Loopback): defect localization
  - LT (Link Trace): verification of network configuration
  - AIS (Alarm Indication Signal): alarm suppression





Alliance for Telecommunications Industry Solutions

### • Y.1731 also specifies:

- Fault management
  - Test: throughput, frame loss and bit error measurement
  - LCK (Locked): indication of service unavailability due to maintenance activities
  - MCC (Maintenance Communication Channel)
  - EXP (Experimental OAM)
  - VSP (Vendor Specific OAM)
- Performance management
  - LM (Loss measurement): frame loss measurement
  - DM (Delay measurement): frame delay measurement





Alliance for Telecommunications Industry Solutions

- Same specifications (although the ways of description are different)
  - CC, LB, LT, AIS
- OAM frame is identified by a specific EtherType. IEEE 802.1ag specifies this value.
- Each OAM function is identified by the value of the "OpCode" field.
  - 32 code points are reserved for IEEE 802.1ag
  - Other 32 code points for ITU-T.



ITU-T / ATIS Workshop "Next Generation Technology and Standardization" Las Vegas, 19-20 March 2006



Alliance for Telecommunications Industry Solutions

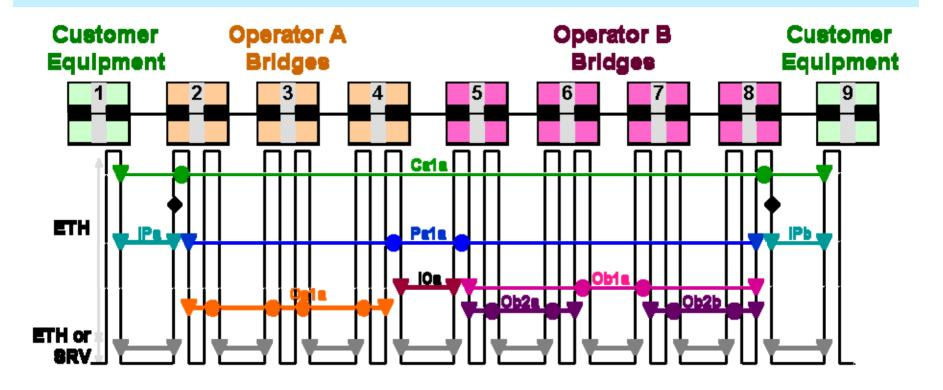
## **OAM mechanisms**



ITU-T / ATIS Workshop "Next Generation Technology and Standardization" Las Vegas, 19-20 March 2006



#### **MEG levels**



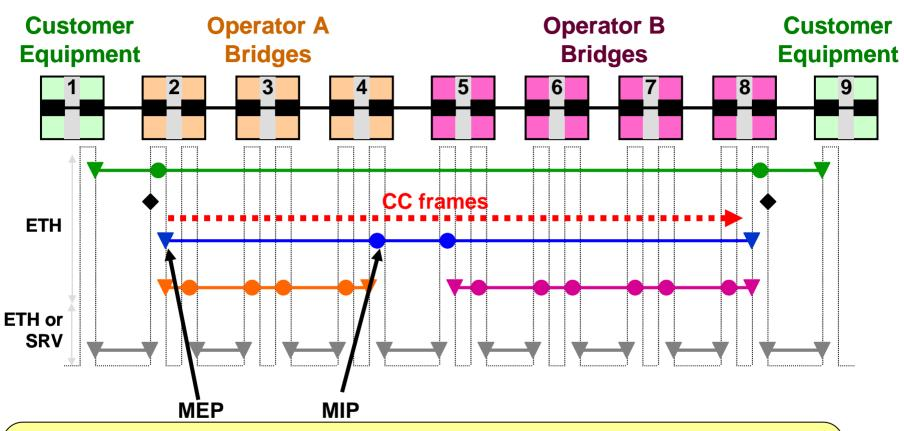
Multiple MEG levels are defined to allow running OAM in different spans



ITU-T / ATIS Workshop "Next Generation Technology and Standardization" Las Vegas, 19-20 March 2006



#### CC (Continuity Check) - 1



• MEP transmits CC frames periodically.

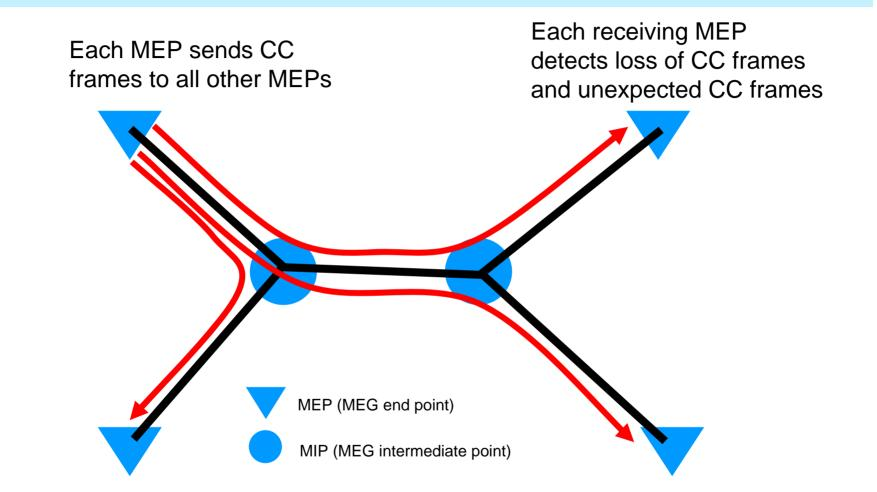
ITU-T

• If a MEP does not receive any CC frames for 3.5 times of the CC frame transmission interval, it declares an alarm (loss of connectivity)

ITU-T / ATIS Workshop "Next Generation Technology and Standardization" Las Vegas, 19-20 March 2006



#### CC (Continuity Check) - 2



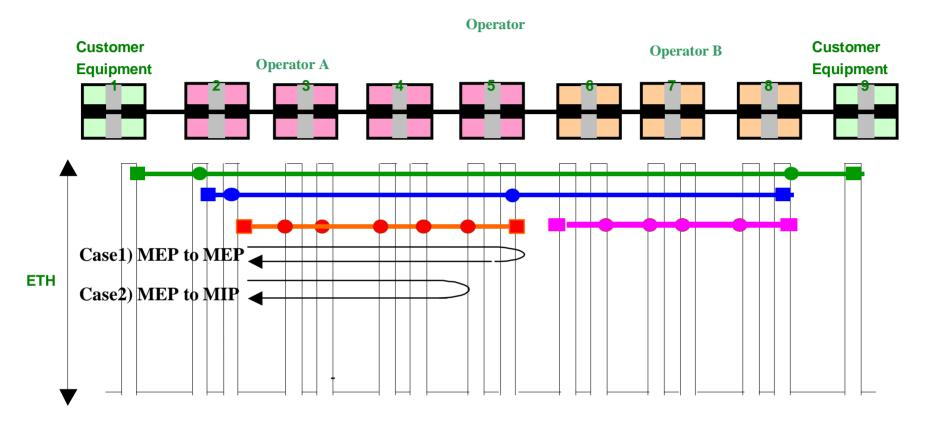
CC can be used for defect detection in multipoint-to-multipoint networks.



ITU-T / ATIS Workshop "Next Generation Technology and Standardization" Las Vegas, 19-20 March 2006



#### LB (Loopback)



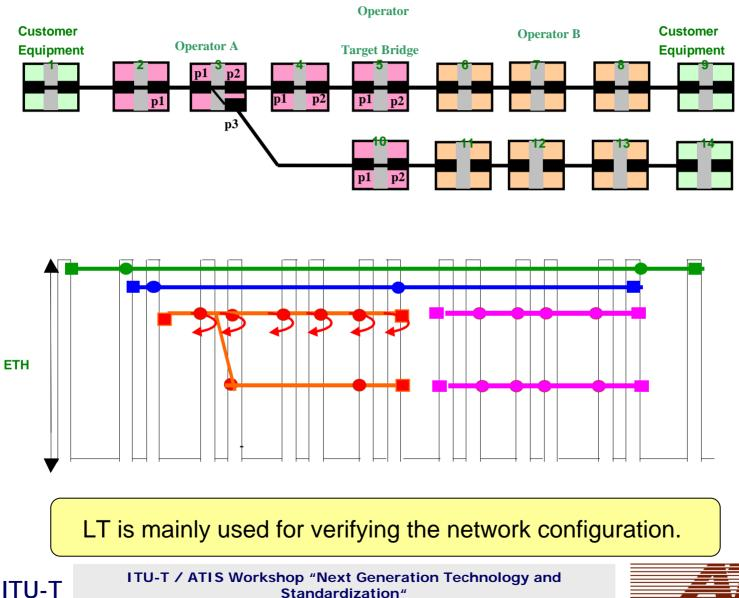
LB is mainly used for connectivity verification changing the test span.



ITU-T / ATIS Workshop "Next Generation Technology and Standardization" Las Vegas, 19-20 March 2006

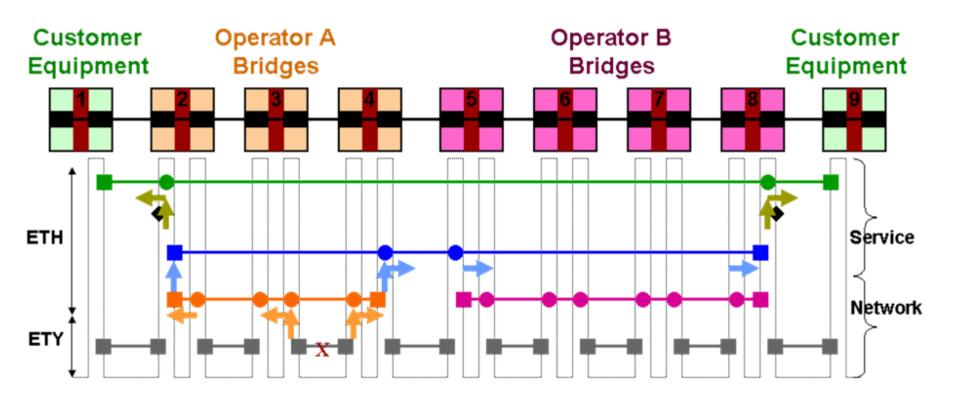


#### LT (Link Trace)



Las Vegas, 19-20 March 2006

#### **AIS (Alarm Indication Signal)**



AIS is used for alarm suppression by notifying the bridges in downstream of the existence of the defect and of the fact that it has already been reported (and as such, bridges in downstream need to take no action).

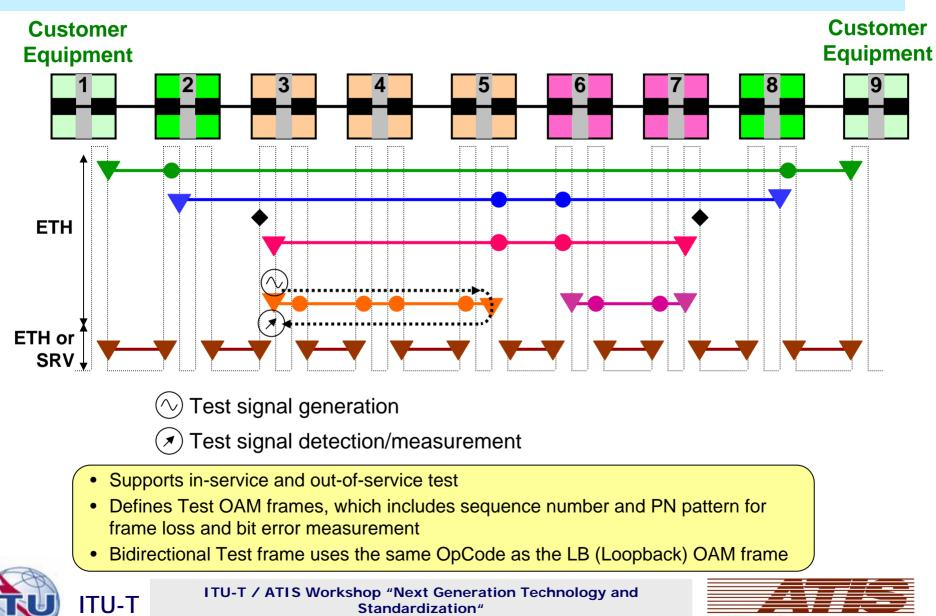


ITU-T / ATIS Workshop "Next Generation Technology and Standardization" Las Vegas, 19-20 March 2006



Alliance for Telecommunications Industry Solutions

#### **Test signal**

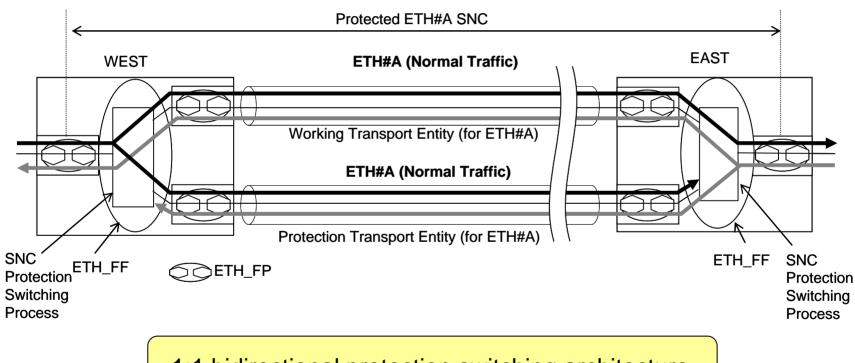


Las Vegas, 19-20 March 2006

Alliance for Telecommunications Industry Solutions

#### G.8031 (Ethernet protection switching)

- Defines bidirectional 1+1/1:1 and unidirectional 1+1 protection switching.
- This version covers point-to-point protection switching only.



1:1 bidirectional protection switching architecture



ITU-T / ATIS Workshop "Next Generation Technology and Standardization" Las Vegas, 19-20 March 2006



- Ethernet is now widely used by carriers.
- Its OAM capabilities were limited but ITU-T consented Ethernet OAM and other related Draft Recommendations recently.
- Recommendations on Ethernet architecture, Ethernet equipment and Ethernet services are also under work. These standards are expected to become available soon.
- These Ethernet-related standards enhance advantages and attractiveness of Ethernet as a transport technology for NGN.



ITU-T / ATIS Workshop "Next Generation Technology and Standardization" Las Vegas, 19-20 March 2006



Alliance for Telecommunications Industry Solutions