

TELECOMMUNICATION STANDARDIZATION SECTOR OF ITU

E.152

(02/2001)

SERIES E: OVERALL NETWORK OPERATION, TELEPHONE SERVICE, SERVICE OPERATION AND HUMAN FACTORS

International operation – Operation of international telephone services

International freephone service

ITU-T Recommendation E.152

(Formerly CCITT Recommendation)

ITU-T E-SERIES RECOMMENDATIONS

OVERALL NETWORK OPERATION, TELEPHONE SERVICE, SERVICE OPERATION AND HUMAN FACTORS

	1
INTERNATIONAL OPERATION	
Definitions	E.100-E.103
General provisions concerning Administrations	E.104–E.119
General provisions concerning users	E.120-E.139
Operation of international telephone services	E.140-E.159
Numbering plan of the international telephone service	E.160-E.169
International routing plan	E.170-E.179
Tones in national signalling systems	E.180-E.189
Numbering plan of the international telephone service	E.190-E.199
Maritime mobile service and public land mobile service	E.200-E.229
OPERATIONAL PROVISIONS RELATING TO CHARGING AND ACCOUNTING IN THE INTERNATIONAL TELEPHONE SERVICE	
Charging in the international telephone service	E.230-E.249
Measuring and recording call durations for accounting purposes	E.260-E.269
UTILIZATION OF THE INTERNATIONAL TELEPHONE NETWORK FOR NON- TELEPHONY APPLICATIONS	
General	E.300-E.319
Phototelegraphy	E.320-E.329
ISDN PROVISIONS CONCERNING USERS	E.330-E.349
INTERNATIONAL ROUTING PLAN	E.350-E.399
NETWORK MANAGEMENT	
International service statistics	E.400-E.409
International network management	E.410-E.419
Checking the quality of the international telephone service TRAFFIC ENGINEERING	E.420–E.489
Measurement and recording of traffic	E.490-E.505
Forecasting of traffic	E.506–E.509
Determination of the number of circuits in manual operation	E.510-E.519
Determination of the number of circuits in automatic and semi-automatic operation	E.520-E.539
Grade of service	E.540-E.599
Definitions	E.600-E.649
Traffic engineering for IP-networks	E.650-E.699
ISDN traffic engineering	E.700-E.749
Mobile network traffic engineering	E.750-E.799
QUALITY OF TELECOMMUNICATION SERVICES: CONCEPTS, MODELS, OBJECTIVES AND DEPENDABILITY PLANNING	
Terms and definitions related to the quality of telecommunication services	E.800-E.809
Models for telecommunication services	E.810-E.844
Objectives for quality of service and related concepts of telecommunication services	E.845-E.859
Use of quality of service objectives for planning of telecommunication networks	E.860-E.879
Field data collection and evaluation on the performance of equipment, networks and services	E.880-E.899

 $For {\it further details, please refer to the list of ITU-T Recommendations}.$

ITU-T Recommendation E.152

International freephone service

Summary

Experience with the International Freephone Service has shown that carriers have developed their own service order forms that are different to Annexes A, B and C of the existing Recommendation. Consequently, the service order forms have been amended to better suit the actual need for information exchange between carriers. In addition, a global change has been made to ensure that the use of terms and definitions are consistent throughout the Recommendation.

Source

ITU-T Recommendation E.152 was revised by ITU-T Study Group 2 (2001-2004) and approved under the WTSA Resolution 1 procedure on 2 February 2001.

FOREWORD

The International Telecommunication Union (ITU) is the United Nations specialized agency in the field of telecommunications. The ITU Telecommunication Standardization Sector (ITU-T) is a permanent organ of ITU. ITU-T is responsible for studying technical, operating and tariff questions and issuing Recommendations on them with a view to standardizing telecommunications on a worldwide basis.

The World Telecommunication Standardization Assembly (WTSA), which meets every four years, establishes the topics for study by the ITU-T study groups which, in turn, produce Recommendations on these topics.

The approval of ITU-T Recommendations is covered by the procedure laid down in WTSA Resolution 1.

In some areas of information technology which fall within ITU-T's purview, the necessary standards are prepared on a collaborative basis with ISO and IEC.

NOTE

In this Recommendation, the expression "Administration" is used for conciseness to indicate both a telecommunication administration and a recognized operating agency.

INTELLECTUAL PROPERTY RIGHTS

ITU draws attention to the possibility that the practice or implementation of this Recommendation may involve the use of a claimed Intellectual Property Right. ITU takes no position concerning the evidence, validity or applicability of claimed Intellectual Property Rights, whether asserted by ITU members or others outside of the Recommendation development process.

As of the date of approval of this Recommendation, ITU had not received notice of intellectual property, protected by patents, which may be required to implement this Recommendation. However, implementors are cautioned that this may not represent the latest information and are therefore strongly urged to consult the TSB patent database.

© ITU 2001

All rights reserved. No part of this publication may be reproduced or utilized in any form or by any means, electronic or mechanical, including photocopying and microfilm, without permission in writing from ITU.

CONTENTS

1	Scope								
2	Refere	References							
3	Defini	tion of terms							
4	Servic	e definition							
5	Servic	e management							
5.1	Servic	e ordering – General procedure							
5.2		dures for IFS access in the country of origin via dialling a al freephone number (Access Method No. 1)							
	5.2.1	Service provisioning							
	5.2.2	Requirements before issuing the service order							
	5.2.3	Preparation of the service order form							
	5.2.4	Policy for assignment of national freephone numbers in the country of origin for use in the international freephone service							
	5.2.5	Portability							
	5.2.6	Service disconnection							
5.3		dures for IFS access in the country of origin via international direct g of a foreign domestic freephone number (Access Method No. 2)							
	5.3.1	Service provisioning							
	5.3.2	Requirements before issuing the service order							
	5.3.3	Preparation of the service order form							
	5.3.4	Policy for assignment of numbers used for access to foreign domestic freephone numbers							
	5.3.5	Service disconnection							
5.4		dure for IFS access in the country of origin via dialling a universal ational freephone number (Access Method No. 3)							
	5.4.1	Service provisioning							
	5.4.2	Requirements before issuing the service order							
	5.4.3	Preparation of the service order form							
	5.4.4	Policy for assignment of universal international freephone numbers							
	5.4.5	Portability							
	5.4.6	Service disconnection							
5.5	Comm	non service management aspects							
	5.5.1	Directory assistance/listing							
	5.5.2	Access capabilities/line definition							
	5.5.3	Service authorization							
	5.5.4	Pre-service testing.							
	5.5.5	Service order control							
	5.5.6	Service abuse							

5.6	Operat	tional aspects
	5.6.1	Operations centres
	5.6.2	Pre-service testing
	5.6.3	Service faults
5.7	Data c	ollection
	5.7.1	Collection of originating country performance data
	5.7.2	Exchange of customer performance data
6	Custor	ner service features
6.1	Annou	incement for caller
6.2	Geogra	aphical zone call routing
6.3	Variab	ole call routing
	6.3.1	Point of origin call routing.
	6.3.2	Time-dependent call routing
	6.3.3	Date-dependent call routing
	6.3.4	Variable (follow-me) call routing
	6.3.5	Call completion on busy (traffic-dependent) call routing
6.4	Additi	onal customer service statistics
	6.4.1	Real-time information.
	6.4.2	Data analysis
6.5	Direct	ory assistance/listing services
7	Operat	tional provisions
7.1	Servic	e operational requirements
7.2	Netwo	rk management
7.3		y of service
Annex	A – IFS	S – National Freephone Number Request Form
Annex		6 – Foreign Domestic Freephone Number Access e Order Form
Annex		5 – Universal International Freephone Number Access e Order Form
Annex	D – IFS	S portability
A	Chang	e of IFS provider
В	Chang	e of IFS destination country/IFS provider
C	In-cou	ntry freephone number becomes IFS number
D	Outbo	und IFS number becomes in-country Freephone number

ITU-T Recommendation E.152

International freephone service

1 Scope

This Recommendation provides the service description for the International Freephone Service (IFS), along with information on the service ordering process and other service operational aspects.

2 References

The following ITU-T Recommendations and other references contain provisions which, through reference in this text, constitute provisions of this Recommendation. At the time of publication, the editions indicated were valid. All Recommendations and other references are subject to revision; users of this Recommendation are therefore encouraged to investigate the possibility of applying the most recent edition of the Recommendations and other references listed below. A list of the currently valid ITU-T Recommendations is regularly published.

- ITU-T D.115 (1996), Tariff principles and accounting for the International Freephone Service (IFS).
- ITU-T E.105 (1992), *International telephone service*.
- ITU-T E.169 (1998), Application of Recommendation E.164 numbering plan for universal international freephone numbers for international freephone service.
- ITU-T E.141 (1993), Instructions for operators on the operator-assisted international telephone service.

3 Definition of terms

This Recommendation defines the following terms:

- **3.1 IFS access provider**: A Recognized Operating Agency (ROA) in the country of origin of the call which is responsible for ensuring the establishment of access to the international freephone number in that country.
- **3.2 IFS provider**: The Recognized Operating Agency (ROA) which provides the international freephone service to the IFS customer and is responsible for all relations with the IFS customer concerning the international freephone service.
- **3.3 IFS customer**: The individual or entity who (or which) obtains an international freephone service from an IFS service provider, and is responsible for payment of all charges due to that IFS service provider.
- **3.4 IFS caller**: The person who places a call to an international freephone number.
- **3.5 routing number**: A number format specified by the IFS service provider which identifies the called IFS customer and the originating country for routing purposes. The international freephone number dialled by the IFS caller is translated in the country of call origination to this special routing number before the call is transferred to the IFS service provider.

4 Service definition

- 4.1 The international freephone service (IFS): Enables an IFS customer in one country to be assigned one or more special telephone numbers in other countries which allow IFS callers in those countries to call the IFS customer free of charge. All service and call-related charges are paid by the IFS customer.
- 4.2 The international freephone service is provided by bilateral agreement between IFS service providers and IFS service access providers. Participating IFS service providers and IFS service access providers may choose to adopt any, or all, of the specific access methods indicated below:
- a) **Access Method No. 1** Access in the country of origin via dialling a national freephone number.

A number is assigned to the IFS customer from the available national freephone numbers in each country from which the IFS customer wishes to receive IFS calls. The IFS caller dials the national freephone number, which is translated into a routing number and routed to the country of destination.

Due to variations in freephone number structure among countries, it is likely that the assigned number cannot be the same in each country.

NOTE – Some countries may use within their national numbering scheme differing national prefixes for freephone numbers which terminate calls within the country and for freephone numbers which terminate calls in another country. For the purpose of this Recommendation, both are national freephone numbers.

b) **Access Method No. 2** – Access in the country of origin via international direct dialling of a foreign domestic freephone number.

A single domestic freephone number assigned to the IFS customer is used to accept freephone calls from other countries. The IFS caller dials the international prefix and the country code followed by the called IFS customer's domestic freephone number, which is translated into a routing number and routed to the country of destination.

c) **Access Method No. 3** – Access in the country of origin via dialling a universal international freephone number.

A unique Universal International Freephone Number (UIFN) that is the same throughout the world is assigned to the IFS customer. The IFS caller dials the international prefix followed by the UIFN, which is translated into a routing number and routed to the country of destination.

A UIFN facilitates uniform global access to the IFS customer from all IFS service access providers who choose to offer this feature. The UIFN should be portable, giving IFS customers the ability to retain their UIFNs when changing IFS service providers.

The UIFN access method can only be used where the international freephone service requested by the IFS customer is between two or more countries.

The following chart compares some aspects of each of the access methods:

Access method Country of destination identified in the dialled number		One universally unique number
No. 1	No	No
No. 2	Yes	Yes
No. 3	No	Yes

4.3 Throughout this Recommendation, the IFS provider is the provider of the international freephone service to the IFS customer and is responsible for all relations with the IFS customer concerning the international freephone service. The IFS access provider is the ROA in the country of

origin of the call that is responsible for the establishment of the access to the international freephone number in that country. Figure 1 depicts the relationship of the IFS provider and the IFS access provider as regards the direction of call flow.

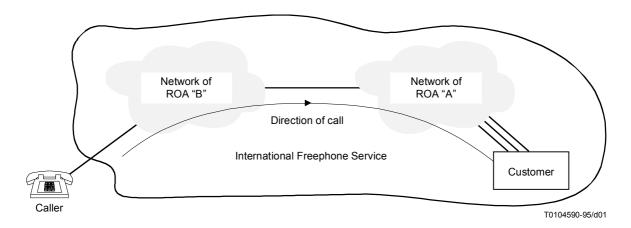


Figure 1/E.152 – General environment of international freephone service

5 Service management

This clause contains the administrative procedures concerning service ordering, service operation, number assignment, and data collection for each of the three IFS access methods.

The IFS provider has the responsibility of processing all applications received on behalf of their IFS customer and will:

- obtain numbers requested by the IFS customer if available or an acceptable alternative;
- ensure that IFS customers do not promote their assigned international freephone number before the customer due date;
- notify the IFS customer that:
 - a) international freephone numbers are intended to allow IFS callers to call the IFS customer and may not be sold, licensed, or traded. Nor may they be transferred, except in the case of a merger, acquisition, or joint venture. The IFS customer must inform their IFS service provider of any such transfer;
 - b) the assignment of an international freephone number does not create an ownership interest, right or claim to the international freephone number on the part of the IFS customer.

As the originator and interface with the IFS customer, the IFS provider has overall control responsibilities to ensure the satisfactory completion of the service order for initiation, change, suspension and disconnection of service. The IFS provider and the IFS access provider should each appoint a contact person responsible for all general matters relating to IFS (a "service manager"), as well as specific contacts for service ordering, testing and fault reporting. Information on these contacts should be exchanged between the IFS provider and the IFS access provider.

5.1 Service ordering – General procedure

The IFS provider will originate the service order on behalf of the IFS customer. The service order is sent via telefax or other mutually agreed telecommunication to the IFS access provider. A separate service order form should be sent to each the IFS access provider from whom the IFS customer wishes to receive calls.

The IFS access provider will verify the information on the Service Order Form (SOF) and, subject to acceptance of the request for service on behalf of the IFS customer, will programme the work necessary to activate the service on the date requested by the IFS customer.

The IFS access provider may request the IFS provider to provide additional information to that specified on the service order form.

The IFS provider and the IFS access provider should each indicate one contact point for the exchange of service orders.

The forms as illustrated in Annexes A, B or C as appropriate will be used as the SOF by the IFS provider and the IFS access provider. (The IFS provider and the IFS access provider may bilaterally agree to specify mandatory components of the SOF, such as "SOF Type", and so on).

NOTE – The annexes to this Recommendation form an integral part of the Recommendation.

5.2 Procedures for IFS access in the country of origin via dialling a national freephone number (Access Method No. 1)

5.2.1 Service provisioning

The IFS provider and the IFS access provider should endeavour whenever possible to complete all stages of service provisioning within ten working days after the service order form is issued. However, there should be some latitude in the stages of service provision to take account of variations in time of day, workdays, holidays, etc. which exist around the world.

Steps:

- 1) Optional: National freephone number reservation request by the IFS provider to the IFS access provider.
- 2) Optional: National freephone number reservation confirmation by the IFS access provider to the IFS provider.
- 3) Day 1: Service Order Form (SOF) issued by the IFS provider to the IFS access provider.
- 4) Day 2: SOF reviewed and processed by the IFS access provider.
- 5) Day 4: Number assigned and customer due date confirmed by the IFS access provider and the IFS provider advised.
- 6) Day 7: Service activation.
- 7) Day 8: Testing.
- 8) Day 10: Testing completed/Customer due date.

The following forms may be used during service provisioning (see Annex A):

- national freephone number request form;
- national freephone number access service order form.

5.2.2 Requirements before issuing the service order

The IFS provider may have reason prior to the issue of a service order to request the IFS access provider for a national freephone number assignment (for an IFS customer who wants a specific number and/or to verify the period of notice required for service initiation). A list of up to ten customer-preferred freephone numbers (within the range available) can be submitted.

If the specified number and alternatives are not available, the IFS access provider will allocate the next spare number and notify the IFS provider. The IFS provider can then request additional

numbers if required. If the IFS customer has no preference for a specific number, any number may be assigned by the IFS access provider from the available unassigned numbers.

This process will be accomplished by using the form in Annex A, or a similar one.

The IFS access provider will advise the IFS provider of the national freephone number allocated within two working days of receiving the request.

This process will be accomplished by using the form in Annex A, or a similar one.

The IFS access provider should guarantee the reservation of the allocated national freephone number for 60 days. After this period, the IFS access provider reserves the right to cancel the reservation if another customer has made a request for it.

If no SOF is received after a number has been reserved for more than 60 days, the IFS access provider may cancel the reservation. In all cases, the IFS access provider should promptly notify the IFS provider about the cancellation of any reserved numbers.

5.2.3 Preparation of the service order form

The service order form for this service access method can be found in Annex A, along with the detailed instructions on the preparation of the form.

5.2.4 Policy for assignment of national freephone numbers in the country of origin for use in the international freephone service

The policy can be summarized as follows:

- The numbers will be those specified by the IFS access provider.
- IFS customer requested numbers may be assigned if available.
- Reserved and assigned numbers are intended for the IFS customer's communication service, and are not to be sold, licensed, or traded. Nor may they be transferred, except in the case of a merger, acquisition, or joint venture. Any attempt to do so may result in the IFS access provider reclaiming those numbers for reassignment.
- The IFS access provider will not charge any additional fee for an IFS customer requested number.
- The reservation or assignment of a national freephone number does not create an ownership interest, right or claim to the national freephone number on the part of the IFS customer.
- IFS customers are not to promote their number(s) before the customer due date.
- When an existing international freephone service is disconnected, the IFS access provider's number reassignment policy will be followed.
- The IFS access provider makes the final decision on any freephone number used.

5.2.5 Portability

The competitive telecommunications environment requires that a customer can change his IFS service provider without changing access number or losing service. Portability from one IFS service provider to another is best ensured through the single SOF process described in detail in Annex D.

The above procedure is preferred, but if for some reason it cannot be applied, portability may also be carried out by having the current IFS service provider send a disconnect order to the IFS service access provider and having the new IFS service provider send a new service order to the IFS service access provider. Both these service orders must be marked "Portability" in the remarks section and be matched by the IFS service access provider to avoid service interruptions.

5.2.6 Service disconnection

Based on the request of an IFS customer, the IFS provider will originate an SOF to disconnect the international freephone service. The IFS provider and the IFS access provider must exchange the necessary information with each other and must complete all the necessary procedures for disconnection by the date requested by the IFS customer.

The procedures for service provisioning should apply to service disconnection as appropriate.

5.3 Procedures for IFS access in the country of origin via international direct dialling of a foreign domestic freephone number (Access Method No. 2)

5.3.1 Service provisioning

The IFS provider and the IFS access provider should endeavour whenever possible to complete all stages of service provisioning within ten working days after the service order form is issued. However, there should be some latitude in the stages of service provision to take account of variations in time of day, workdays, holidays, etc. which exist around the world.

Steps:

- 1) Day 1: Service Order Form (SOF) issued by the IFS provider to the IFS access provider.
- 2) Day 2: SOF reviewed and processed by the IFS access provider.
- 3) Day 4: Customer due date confirmed by the IFS access provider and the IFS provider advised.
- 4) Day 7: Service activation.
- 5) Day 8: Testing.
- 6) Day 10: Testing completed/customer due date.

The following form is used during service provisioning (see Annex B):

foreign domestic freephone number service order form.

5.3.2 Requirements before issuing the service order

There are no specific pre-service order issuing requirements for this service application, apart from a general requirement that callers in the country of the IFS access provider be able to dial foreign domestic freephone numbers and that calling party billing for these calls be suppressed. However, if the existing domestic freephone number assignment is not appropriate for this access method, the IFS provider may allocate a special number for the implementation of this service feature. In this case, the number assignment is a national matter for the IFS provider.

5.3.3 Preparation of the service order form

The service order form for this service access method can be found in Annex B along with the detailed instructions on the preparation of the form.

5.3.4 Policy for assignment of numbers used for access to foreign domestic freephone numbers

Since the number assignment is a national matter for the IFS provider, no specific policy is indicated.

5.3.5 Service disconnection

Based on the request of an IFS customer, the IFS provider will originate an SOF to disconnect the international freephone service. The IFS provider and the IFS access provider must exchange the necessary information with each other and must complete all the necessary procedures for disconnection by the date requested by the IFS customer.

The procedures for service provisioning should apply to service disconnection as appropriate.

5.4 Procedure for IFS access in the country of origin via dialling a universal international freephone number (Access Method No. 3)

5.4.1 Service provisioning

The IFS provider and the IFS access provider should endeavour whenever possible to complete all stages of service provisioning within ten working days after the service order form is issued. However, there should be some latitude in the stages of service provision to take account of variations in time of day, workdays, holidays, etc. which exist around the world.

For the initial activation of a UIFN, the IFS provider is required to obtain a number assignment from the UIFN Registrar, and confirm service activation to the UIFN Registrar, using the procedures in ITU-T E.169.

For the initial activation of a UIFN, the following steps apply. Steps 1), 2), 7) and 9) do not apply for subsequent activations of the UIFN in additional countries.

Steps:

- 1) UIFN request by the IFS provider to UIFN Registrar.
- 2) UIFN reservation confirmed by UIFN Registrar to the IFS provider.
- 3) Day 1: Service Order Form (SOF) issued by the IFS provider to the IFS access provider.
- 4) Day 2: SOF reviewed and processed by the IFS access provider.
- 5) Day 4: Customer due date confirmed by the IFS access provider and the IFS provider advised.
- 6) Day 7: Service activation.
- 7) Day 7: UIFN activation notification by the IFS provider to UIFN Registrar.
- 8) Day 8: Testing.
- 9) Day 9: UIFN assignment confirmation by UIFN Registrar to the IFS provider.
- 10) Day 10: Testing completed/customer due date.

The following forms may be used during service provisioning:

- universal international freephone number request form (see ITU-T E.169);
- universal international freephone number access service order form (see Annex C);
- universal international freephone number status notification form (see ITU-T E.169).

5.4.2 Requirements before issuing the service order

The IFS provider should obtain a UIFN assignment from the UIFN Registrar using the procedures and forms which appear in ITU-T E.169.

5.4.3 Preparation of the service order form

The service order form for this service access method can be found in Annex C along with detailed instructions on the preparation of the form.

A copy of the completed UIFN request form received from the UIFN Registrar should be attached by the IFS provider to the service order form.

5.4.4 Policy for assignment of universal international freephone numbers

The policy for assignment of universal international freephone numbers can be found in ITU-T E.169.

5.4.5 Portability

The competitive telecommunications environment requires that a customer can change his IFS service provider without changing access number or losing service. Portability from one IFS service provider to another is best ensured through the single SOF process described in detail in Annex D.

The above procedure is preferred, but if for some reason it cannot be applied, portability may also be carried out by having the current IFS service provider send a disconnect order to the IFS service access provider and having the new IFS service provider send a new service order to the IFS service access provider. Both these service orders must be marked "Portability" in the remarks section and be matched by the IFS service access provider to avoid service interruptions.

5.4.6 Service disconnection

Based on the request of an IFS customer, the IFS provider will originate an SOF to disconnect the international freephone service. The IFS provider and the IFS access provider must exchange the necessary information with each other and must complete all the necessary procedures for disconnection by the date requested by the IFS customer.

The procedures for service provisioning should apply to service disconnection as appropriate.

5.5 Common service management aspects

5.5.1 Directory assistance/listing

Directory assistance and/or listing in Country B may be provided as an option by the IFS access provider and if so can be obtained at the option of the customer of the IFS provider. If IFS customers wish to have their freephone number included in the directory assistance system and/or directory listing, this must be specified in the SOF.

5.5.2 Access capabilities/line definition

The IFS provider will indicate the actual number of access lines at the disposal of its IFS customer. This may be used for network management purposes.

5.5.3 Service authorization

The IFS provider and the IFS access provider will activate the service a few days prior to the customer due date. This will allow proper testing and verification of the service before the customer due date.

5.5.4 Pre-service testing

The IFS provider will verify operation of the IFS customer's access number and will perform pre-service testing during the days preceding the SOF due date.

The IFS access provider will test the service on the day before the SOF due date at the latest.

IFS customers are not to promote their number(s) before the customer due date.

5.5.5 Service order control

As the originator and interface with the IFS customer, the IFS provider should have overall control responsibilities to assure satisfactory completion of the service order and initiation of service.

5.5.6 Service abuse

The IFS access provider will notify the IFS provider of any unusual or abusive use of international freephone calling. The IFS provider should attempt to correct the situation as quickly as possible.

Examples of service abuse could be:

- the generation of significant IFS call volumes which the IFS customer has no intention of answering; or
- an unscrupulous person using IFS to access an IFS customer's PABX for the purpose of making outgoing calls at the IFS customer's expense.

In extreme cases, the IFS access provider may terminate service to an IFS customer who has shown an inability or lack of desire to control their international freephone service.

The IFS access provider will consult with the IFS provider prior to taking any action.

5.6 Operational aspects

5.6.1 Operations centres

The IFS provider and the IFS access provider should each specify an operations centre which will be responsible for pre-service testing, trouble investigation and clearance, and service performance tracking.

5.6.2 Pre-service testing

Each new international freephone number will be tested using the IFS customer number prior to the customer due date. On the customer due date, a final call will be made from the originating country to verify a caller's ability to call the IFS customer.

5.6.3 Service faults

Investigation and clearance of service faults shall be done in accordance with the relevant M-series Recommendations.

5.7 Data collection

5.7.1 Collection of originating country performance data

Statistical data from originating international freephone exchange(s) will be used to provide traffic statistics for outgoing IFS calls.

Available data will be specified by bilateral agreement.

5.7.2 Exchange of customer performance data

There will be no charge for the exchange of such information between the IFS provider and the IFS access provider. If the reports are supplied to the IFS customer, the IFS provider will decide the charge and will not reimburse the IFS access provider.

6 Customer service features

In principle, the basic IFS is operated as described under clause 5 above. As a service provider option, IFS customers may be offered additional service features, as described below.

6.1 Announcement for caller

Announcements for IFS callers may be network-generated at call origin by the IFS access provider, for example to inform the caller that the call will not be charged, an announcement may be given to the caller after dialling a freephone number; or part of the IFS customer call handling provided in the destination country by the IFS provider.

6.2 Geographical zone call routing

In general, a call placed to an international freephone number from anywhere within a country or service area will route to the specified destination for the IFS customer. However, a customer may be able to request that the origination of IFS calls be limited to a restricted geographic area within the country or service area.

This feature may be provided at the option of the IFS access provider.

6.3 Variable call routing

A variety of variable call routing applications can be provided in response to specific IFS customer requirements. It should be noted that certain applications could result in an IFS call originating and terminating in the same country. The routing of such calls is a national matter.

6.3.1 Point of origin call routing

This feature permits an IFS customer to specify different IFS call destinations depending on where the IFS call originated. These points of origin can be differentiated by national boundaries or subdivisions within a country, such as linguistic areas, economic or political districts, etc. Independent of the point of origin, the IFS caller would dial the same international freephone number.

This feature may be provided at the option of the IFS access provider or if information as to the origin of call is available by the IFS provider.

6.3.2 Time-dependent call routing

This feature enables IFS customers to route their traffic to alternative destinations or to an announcement at specified times of the day or days of the week. The destinations may vary depending on:

- time (hour minute);
- day of the week (Su Mo Tu We Th Fr Sa).

This feature may be provided at the option of the IFS provider.

6.3.3 Date-dependent call routing

IFS customers may require temporary changes in their normal routing or interruptions in their normal service to take account of public holidays, business vacations, seasonal requirements, etc. Date-dependent call routing provides a specified handling that is different from that which would normally be scheduled for the specific date.

The deactivation, reactivation or destinations may vary depending on:

date (day – month – year).

This feature may be provided at the option of the IFS provider.

6.3.4 Variable (follow-me) call routing

IFS customers may also require temporary changes in their specified call routing for special events or campaigns. The traffic will be routed to these alternative destinations when requested by the IFS customer. The follow-me feature is intended for non-periodic routing changes.

The IFS customer may either activate the follow-me number by contacting the IFS provider's customer service centre who will enter the request into the system on behalf of the IFS customer, or the IFS customer may interact with the system directly. In both cases, the traffic will then be routed to the alternative destination instead of the normal destination. It should be possible to also schedule the request for activation of the follow-me number in advance.

This feature may be provided at the option of the IFS provider.

6.3.5 Call completion on busy (traffic-dependent) call routing

The purpose of this feature is to complete calls which encounter a busy. Three sub-features which may be provided at the option of the IFS provider are possible:

6.3.5.1 Diversion of calls to alternative destinations

This sub-feature provides the capability to have calls that encounter busy to be routed to an alternative destination specified by the IFS customer. A series of alternative destinations may be specified. If none of these alternative destinations are available, the call will be given a busy indication, or the queueing sub-feature may be applied.

6.3.5.2 Queueing of calls

This sub-feature provides the capability to have call attempts that encounter busy on all available destinations, to be held in a queue until an IFS customer line becomes available. If a line becomes available, the call will be taken out of the queue on the FIFO principle (first-in first-out) and routed to the IFS customer.

6.3.5.3 Recorded announcements

This sub-feature provides the capability to route a call that cannot be completed to a recorded announcement. Depending on the reason for unsuccessful call, different announcements can be provided:

If the call is prevented by network congestion, the IFS caller should receive usual network tones and announcements.

If the call is prevented by congestion at the IFS destination access, the announcements provided should be according to the optional arrangements subscribed to by the IFS customer.

6.4 Additional customer service statistics

This feature provides the capability to give more information about the usage and performance of the IFS customer's service.

This feature may be provided at the option of the IFS provider. The provision of some of the types of information listed may require the cooperation of the IFS access provider.

6.4.1 Real-time information

The following call-specific information could be given to the IFS customer during the call, e.g. on a terminal. For example:

- freephone indicator showing if the incoming call is a freephone call;
- telephone number of the caller, if available;
- origin of the call;
- charging information related to the call.

Other information could be given to the IFS customer via a terminal, such as:

- usage of the customer lines;
- number of calls in the queue;
- accounting (billing) information of the last accounting period;
- number of seizures/call attempts in a specified period;
- number of successful calls for a specified period.

6.4.2 Data analysis

Traffic data may be processed by the IFS provider and given to the customer on a periodic (e.g. monthly) basis.

- a) For IFS calls:
 - date and time of call;
 - number of the caller, if available;
 - origin of the call;
 - call answer time of the customer;
 - duration of the call.
- b) Call attempt profile:
 - counts of call attempts for a specific period (e.g. 5-minute, 15-minute, or 60-minute periods) can be listed according to their origin.

6.5 Directory assistance/listing services

Directory assistance listing of the international freephone number in the country of call origin may be provided at the option of the IFS access provider for the IFS customer.

Directory listing of the international freephone number in the country of call origin may also be obtained at the option of the IFS access provider for the IFS customer.

7 Operational provisions

7.1 Service operational requirements

- **7.1.1** The IFS provider should:
- a) apply the provisions of ITU-T D.115 as regards the tariff and accounting principles applicable to the IFS;
- b) collect call data for international billing and accounting purposes;
- c) take appropriate action to prevent fraud;
- d) carry out traffic observations as may be appropriate;
- e) identify an incoming routing number for special handling, as follows:
 - verify the validity of the received number;
 - translate the received number into the domestic number of the IFS customer;
 - route the call to the proper destination.

7.1.2 The IFS access provider should:

- a) ensure the free-of-charge character of the call for the caller;
- b) take appropriate action to prevent fraud;
- c) monitor the network and take action to prevent congestion resulting from an excessive number of calls in a short period of time;
- d) carry out traffic observations as may be appropriate;
- e) allow IFS calls to be placed from any public or private telephone terminal;
- f) screen IFS calls for validity;
- g) translate the dialled IFS number into the number format as specified by the IFS provider. This will normally be in the form of a special routing number which will be used by the IFS provider to identify the called IFS customer as well as the origin of the call. This routing

number should be kept confidential. The structure of the routing number will be bilaterally agreed;

NOTE – When the IFS provider does not have the necessary capabilities for terminating IFS call processing and/or the necessary billing capabilities, the translation may be to a regular PSTN number, and the call will be routed as an IDD call. In this case, the IFS access provider must provide the capabilities which cannot be provided by the IFS provider.

h) route the IFS call after translation of the dialled IFS number to an appropriate international exchange. However, in the case of UIFNs, the call may instead be routed to a national exchange when the caller and the IFS customer are in the same country.

7.2 Network management

Advanced network management facilities may be required as IFS grows, to ensure that congestion resulting from heavy calling to one number does not adversely affect the international freephone service or other services. (See the E.410-series Recommendations.)

7.3 Quality of service

In addition to the provisions in this Recommendation, the quality of service for IFS should be comparable to that of the international telephone service, as specified in Recommendation E.105.

ANNEX A

IFS – National Freephone Number Request Form (Notes on preparation of national freephone number reservation request form)

The form, which is detailed below, will be used as the national freephone number request form by IFS provider and IFS access provider.

Filled out by the applicant (IFS provider)

- a) Request type:
 - New: A new service involving a new national freephone number is established.
 - Change: An existing service requires modification (e.g. change from one number to another).
 - Cancel: The service does not exist yet, and the customer decides not to use this number; the number automatically goes into the pool of available numbers for immediate assignment.
- b) Customer name.
- c) Customer-preferred number(s): If no number(s) is/are indicated, the next available number is allocated.
- e) Remarks: Enter any information pertinent to this reservation.

Filled out by the recipient (IFS access provider)

- d) National freephone number: The number reserved to IFS provider for period agreed bilaterally.
- e) Remarks: Enter any information pertinent to this reservation.

To.

INTERNATIONAL FREEPHONE SERVICE

Number Allocation Request

(IFS access provider Company Name) (IFS access provider Contact Name)

Fax number:	+						
Alternative fax number:	+						
From:	(IFS provider Company Name)						
	(IFS provider Contact Name)						
	(IFS provider Fax Number)						
	(IFS provider E-mail address)						
Date transmitted:	· · · · ·						
(a) Request type: (mark with a	n X)	New	Change	Cancel			
(b) Customer name:							
(c) Customer-Preferred Number							
(d) Number Allocated (reserve	d for days):						
Please return to above fax onc	e number is allocated.						
				_			
(e) Remarks:	(a) Remarks:						
(c) remarks.							
	Best Regards						

CONFIDENTIAL

NOTICE: The information contained in this facsimile message is intended only for the confidential use of the recipient. If the reader of the message is not the intended recipient or person responsible for delivering it to the intended recipient, you are hereby notified that you have received this communication in error, and that any review, dissemination, distribution, or copying of this communication is strictly prohibited. If you have received this in error, please notify the sender immediately by telephone at the number set forth above and destroy this facsimile message. **Thank you**.

INTERNATIONAL FREEPHONE SERVICE

National Freephone Number Request Form

- a) SOF type:
 - New: A new service involving a new freephone number is established.
 - Change: An existing service requires modification.
 - Portability: Indicates change of IFS provider (see Annex D for further details).
 - Disconnect: An existing service is completely disconnected.
 - Suspend: IFS access provider will disconnect service, but will hold the freephone number for 60 days.
- b) Customer name.
- c) Customer requested due date.
- d) Routing number of IFS provider: Should be indicated in the format (+CC) XXXXXXXX.
- e) Required number of simultaneous calls: Required when IFS access provider has a default limit of the number of simultaneous calls.
- f) National freephone number: This should be filled in when a freephone number has been preassigned. If a customer will accept the next available freephone number, this area should be left blank.
- g) Portability information: For single SOF portability (see Annex D), indicate current carrier and current routing number.
- h) Test report: Indicate result of the test carried out on the customer due date.
- i) Remarks: Any information by IFS provider or IFS access provider pertinent to the SOF. The remarks section can, e.g., be used for information concerning directory listings.

To:

INTERNATIONAL FREEPHONE SERVICE

Service order form

(IFS access provider Company Name)

	(IF	'S access pr	ovider Contact N	(ame			
Fax number:	+	+					
Alternative fax number:	+	+					
From:	(IF	S provider	Company Name)				
(IFS provider Contact Name)							
	(IF	'S provider	Fax Number)				
		-	E-mail address)				
Date transmitted:	·						
(a) SOF type: (mark with	an X)	New	Change	Por	tability	Disconnect	Suspend
 (b) Customer name: (c) Customer required date: (d) Routing number: (e) Number of simultaneous (f) Freephone number: 							
(g) For portability only		Current Car	rrier:		Current	routing No.:	
Please return to above fax o	nce num	ıber is allo	cated.				
(h) TEST REPORT – Please Please make a test call on the				f the	results.		
Spoke to customer Cu	istomer r	ecording	Ring, no answe	r	Carrier	recording	Other
(i) Remarks:							
		I	Best Regards				

CONFIDENTIAL

NOTICE: The information contained in this facsimile message is intended only for the confidential use of the recipient. If the reader of the message is not the intended recipient or person responsible for delivering it to the intended recipient, you are hereby notified that you have received this communication in error, and that any review, dissemination, distribution, or copying of this communication is strictly prohibited. If you have received this in error, please notify the sender immediately by telephone at the number set forth above and destroy this facsimile message. **Thank you**.

ANNEX B

IFS – Foreign Domestic Freephone Number Access Service Order Form

The form which is detailed below will be used as the SOF by the IFS provider and the IFS access provider. (Service providers may bilaterally agree to specify mandatory components of the SOF, such as "SOF type", and so on.)

- a) SOF type:
 - New: A new service involving a new freephone number and/or new country is established.
 - Change: An existing service requires modification.
 - Disconnect: An existing service is completely disconnected.
 - Suspend: IFS service access provider will disconnect service.
- b) Customer name.
- c) Required due date.
- d) Dialled freephone number: This should be filled in with the country code and domestic freephone number to be dialled.
- e) Routing number: IFS provider's number for routing of incoming IFS calls.
- f) Required number of simultaneous calls: Required when IFS access provider has a default limit of the number of simultaneous calls.
- g) Test report: Indicate result of the test carried out on the customer due date.
- h) Remarks: Enter any information pertinent to this order. The remarks section can, e.g., be used for information concerning directory listings.

To:

SERVICE ORDER FORM

IFS - Foreign Domestic Freephone Number Access

(IFS access provider Company Name)
(IFS access provider Contact Name)

Fax number:	+							
Alternative fax num	Alternative fax number: +							
From:	(IFS	provider Comp	pany Name)					
	(IFS provider Contact Name)							
	(IFS	provider Fax 1	Number)					
	(IFS	provider E-ma	il address)					
Date transmitted:	`	•	,					
(a) SOF type: (mark v	with an X)	New	Change	Disconne	ect Suspend			
(c) Customer required (d) Freephone number (e) Routing number: (f) Required number	(d) Freephone number: (e) Routing number: (f) Required number of simultaneous calls:							
Spoke to customer	Customer rec	cording Rin	ig, no answer	Carrier record	ing Other			
(h) Remarks:		Best I	Regards					

CONFIDENTIAL

NOTICE: The information contained in this facsimile message is intended only for the confidential use of the recipient. If the reader of the message is not the intended recipient or person responsible for delivering it to the intended recipient, you are hereby notified that you have received this communication in error, and that any review, dissemination, distribution, or copying of this communication is strictly prohibited. If you have received this in error, please notify the sender immediately by telephone at the number set forth above and destroy this facsimile message. **Thank you**.

ANNEX C

IFS – Universal International Freephone Number Access Service Order Form

The form which is detailed below will be used as the SOF by the IFS provider and the IFS access provider. (Service providers may bilaterally agree to specify mandatory components of the SOF, such as "SOF type", and so on.)

- a) SOF type:
 - New: A new service involving a new freephone number is established.
 - Change: An existing service requires modification.
 - Portability: indicates change of IFS provider (see Annex D for further details).
 - Disconnect: An existing service is completely disconnected.
 - Suspend: IFS access provider will disconnect service, but will hold the freephone number for 60 days.
- b) Customer name.
- c) Customer requested due date.
- d) UIFN allocated to the customer.
- e) Routing number of IFS provider: Should be indicated in the format (+CC) XXXXXXXX.
- f) Required number of simultaneous calls: Required when IFS access provider has a default limit of the number of simultaneous calls.
- g) Portability information: For single SOF portability (see Annex D) indicate current carrier and current routing number.
- h) Test report: Indicate result of the test carried out on the customer due date.
- i) Remarks: Any information by IFS provider or B pertinent to the SOF. The remarks section can, e.g., be used for information concerning directory listings.

UNIVERSAL INTERNATIONAL FREEPHONE NUMBER

Service order form

To:	(IFS acces	(IFS access provider Company Name)						
	(IFS acces	s provi	der Contact	t Name)				
Fax number:	+							
Alternative fax nur	mber: +							
From:	(IFS provi	der Coi	npany Nam	e)				
	(IFS provi	der Coi	ntact Name,)				
	(IFS provi	der Fax	Number)					
(IFS provider E-mail address)								
Date transmitted:								
(a) SOF type: (mark	with an X)	New	Change	Portability	Disconne	ect S	Suspend	
(e) Routing number:(f) Number of simult(g) For portability or			Current Ca	rrier:	Currer	nt routir	ng No.:	
(g) 10. portuotity of			eun en eu		Currer	<u>it routir</u>	18 1 10	
(h) TEST REPORT – I Please make a test call				s of the resu	ılts.			
Spoke to customer	Customer recording	Rin	ng, no answ	er Carri	er recording		Other	
(i) Remarks:								
		Best	Regards					

CONFIDENTIAL

NOTICE: The information contained in this facsimile message is intended only for the confidential use of the recipient. If the reader of the message is not the intended recipient or person responsible for delivering it to the intended recipient, you are hereby notified that you have received this communication in error, and that any review, dissemination, distribution, or copying of this communication is strictly prohibited. If you have received this in error, please notify the sender immediately by telephone at the number set forth above and destroy this facsimile message. **Thank you**.

ANNEX D

IFS portability

This annex contains the forms that are required to carry out the single SOF portability.

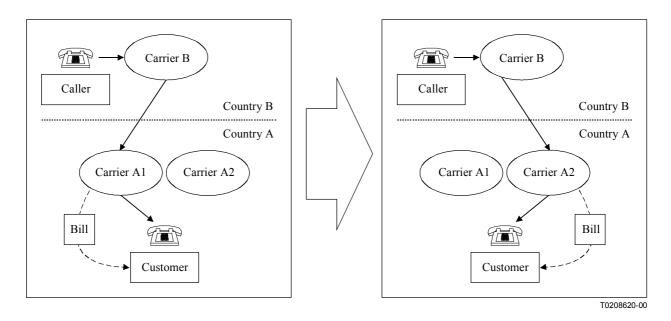
- "Customer Consent Form". This form must be filled in and signed by the customer. The form must contain all pertinent information concerning the numbers the customer wishes to port from the current IFS service provider to the new IFS provider. The customer, who also states that he will fulfill his obligations towards the current IFS provider, must sign the form.
- "Request for Routing Information". This form is filled in by the new IFS provider and sent to the current IFS provider for obtaining the routing information necessary to the SOF (Annex A or Annex C) for portability. The "Customer Consent Form" is enclosed as an annex when the "Request for Routing Information" form is forwarded to the current IFS provider.

This annex also contains portability flow diagrams and step-by-step descriptions for the following different porting scenarios:

- A Change of IFS provider within Country A.
- B Change of IFS destination country/IFS provider.
- C In-country Freephone number becomes IFS number.
- D Outbound IFS number becomes in-country Freephone number.

A Change of IFS provider

A customer of Carrier A1 in Country A has an inbound IFS number from Country B. Carrier A2 in Country A wins the customer's business.



Process steps:

- Carrier A2 gets customer to sign consent form.
- Carrier A2 sends consent form to Carrier A1, asking for name of Carrier B and current routing number.
- Carrier A1 returns fax to Carrier A2, giving details of Carrier B and current routing number.
- Carrier A2 sends "Portability" Service Order Form to Carrier B, detailing:

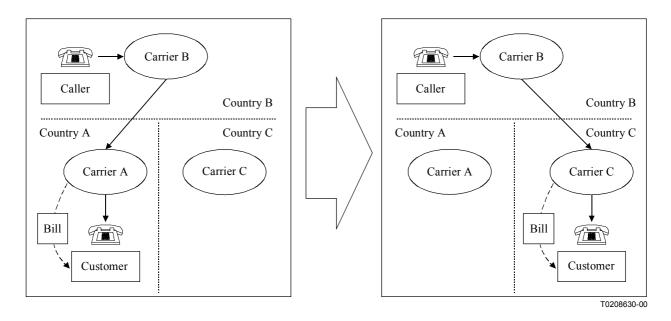
- current routing number for Carrier A1;
- new routing number for Carrier A2.
- Carrier B changes routing number on specified date.
- Carrier A2 confirms the successful port to Carrier A1.
- Carrier A1 disconnect the (old) routing number.

For UIFN

- Carrier A2 sends in Annex D/E.169.
- If this is last UIFN relation for this number for Carrier A1, Carrier A1 sends a disconnect on Annex B/E.169.

B Change of IFS destination country/IFS provider

A customer of Carrier A in Country A has an inbound IFS number from Country B. Customer decides to change the number to terminate in Country C with Carrier C.



Process steps:

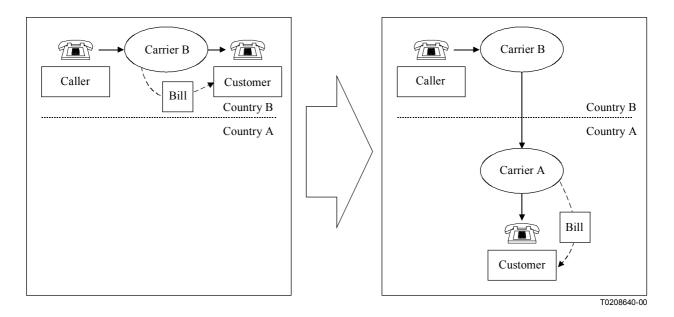
- Carrier C gets customer to sign consent form.
- Carrier C sends consent form to Carrier A, asking for name of Carrier B and current routing number.
- Carrier A returns fax to Carrier C, giving details of Carrier B and current routing number.
- Carrier C sends "Portability" Service Order Form to Carrier B, detailing:
 - current routing number for Carrier A;
 - new routing number for Carrier C.
- Carrier B changes routing number on specified date.
- Carrier C confirms the successful port to Carrier A.
- Carrier A disconnect the (old) routing number.

For UIFN

- Carrier C sends in Annex D/E.169.
- If this is last UIFN relation for this number for Carrier A, Carrier A sends a disconnect on Annex B/E.169.

C In-country freephone number becomes IFS number

Customer with an in-country (domestic) freephone number in Country B decides to change the number to an IFS number terminating in Country A.



Process steps:

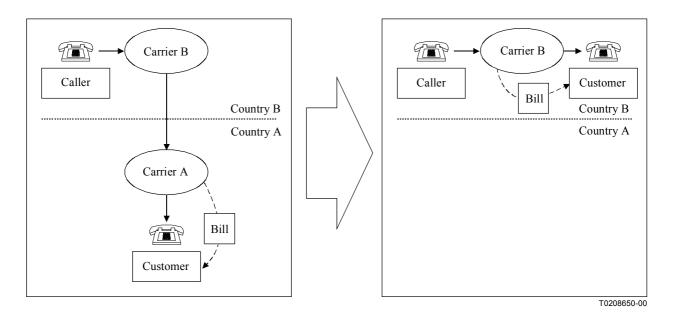
- Carrier A gets customer to sign consent form.
- Carrier A sends "Portability" Service Order Form to Carrier B, along with the customer consent form, noting in the comments:
 - that it is an existing in-country freephone number to be changed to an international Freephone number;
 - detailing the existing Freephone number and the new routing number.
- Carrier B changes the number to terminate on the new international routing number for Carrier A.

For UIFN

Carrier A sends in Annex D/E.169.

D Outbound IFS number becomes in-country freephone number

Customer with an IFS number in Country B terminating in Country A decides to change the number into an in-country (domestic) Freephone number in Country B.



Process steps:

- Carrier B gets customer to sign consent form.
- Carrier B sends fax to Carrier A advising that the customer wishes to change, enclosing the customer consent form, and asking for acknowledgement of the change.
- Carrier A signs fax form and returns it to Carrier B.
- Carrier B changes the international routing number to an in-country terminating number.
- Carrier B confirms the successful port to Carrier A.
- Carrier A disconnects the (old) routing number.

For UIFN

• If this is last UIFN relation for this number for Carrier A, Carrier A sends a disconnect on Annex B/E.169.

FORM TO BE USED FOR SCENARIOS A AND B

CUSTOMER CONSENT FOR CHANGE OF INTERNATIONAL FREEPHONE SERVICE PROVIDER

			new service provider) to host the international ne. I authorize the new service provider to:						
re	request and receive routing information from								
	arrange for calls to my international Freephone numbers detailed below to be readdressed to the network of the new service provider;								
	equest cancellation ervice provider.	n of existing internation	al Freephone services provided by my current						
give this	consent (Please to	ck as appropriate.):							
	for myself.								
	on behalf of a corpauthorizations.	porate customer. I confirm	m I have the appropriate power to give these						
Custome	er Name:								
Custome	er Address:								
		al Freephone (0800) num rk of my new service pro	nbers are to have call readdressing applied so vider:						
	Country	Freephone number	Current service provider's Ref. No./Customer No.						
		ree to continue fulfilling e for number(s) covered	my responsibilities with any service provider by this form.						
Signatur	·e:		Date:						
Name:									
Title:									
(if appro	opriate)								

FORM TO BE USED FOR SCENARIO C

CUSTOMER CONSENT FOR CHANGE OF NATIONAL FREEPHONE NUMBER TO INTERNATIONAL FREEPHONE NUMBER

			ephone numbers dialled in and terminating in This service is provided to me by ervice provider).
I auth	orize	(name c	of new service provider) to:
•	adviseconvert these	(na	ame of current service provider) that I wish to I Freephone numbers to terminate in
•			detailed below to be re-addressed to my new(name of country);
•	-	tion of existing national Freep	phone services provided by my current services (name of country).
I give	this consent (Pleas	se tick as appropriate.):	
	for myself.		
	on behalf of a cauthorizations.		I have the appropriate power to give these
Cus	tomer Name:		
Cus	tomer Address:		
The	following internati		pers are to have call readdressing applied so
	Country	Freephone number	Current service provider's Ref. No./Customer No.
	,		
		agree to continue fulfilling n n me for number(s) covered by	ny responsibilities with any service provider this form.
Sigr	nature:	Г	Date:
Nan	ne:		
Title	e•		
	ppropriate)		

FORM TO BE USED FOR SCENARIO D

CUSTOMER CONSENT FOR CHANGE OF INTERNATIONAL FREEPHONE NUMBER TO NATIONAL FREEPHONE NUMBER

		international Freephone numbers dialled in and terminating in
(name	e of country). This service is provided to m	ne by (name of nese numbers to national Freephone numbers in
	norize(na	me of new service provider) to:
•		(name of current service provider) that I wish to one numbers in
•	-	phone numbers detailed below to be readdressed to (name of country);
•	request cancellation of existing international service provider in	ional Freephone services provided by my current (name of country).
I give	e this consent (Please tick as appropriate.):	
	for myself.	
	on behalf of a corporate customer. I con authorizations.	firm I have the appropriate power to give these
Cus	stomer Name:	
Cus	stomer Address:	
	e following international Freephone (0800) is are sent to the network of my new service p	numbers are to have call readdressing applied so provider:
	Country Freephone number	Current service provider's ref. No./Customer No.
	r customer's name] agree to continue fulfillion has a contract with me for number(s) covered	ing my responsibilities with any service provider ed by this form.
Sign	nature:	Date:
Nan	ne:	
Title (if a	e: appropriate)	
Cur	rent IFS Service Provider to complete:	
Free		detailed above is to be transferred to a national (name of country), at the request of the er after the date of the port shown above.
Sign	ned:	Name:
Con	npany:	Date:

IFS/UIFN PORTABILITY REQUEST FOR ROUTING INFORMATION

Tracking Number:			
(new Service Provider) (current Service Provider)	(company to port IFS/U In order that	name) has authorize UIFN service from _	(new service provider) pmpany name) and notify the ted with the IFS/UIFN listed
may comply with the requirements of the requir	est from	(co	ompany name) and notify the
below. Proof of	UIFN number(new Serv	assignment nas	been demonstrated to
IFS/UIFN	Originating Country	IFS/UIFN Access Provider	Routing Number
Proposed port date and tin			
(new Service Provider) Co			
By virtue of this form, the porting of the abov (new destination carrier).	ve named custome	Fax: (current destinent in the content of the	nation carrier) acknowledges
`	estination carrier is	s not required to send disc	connect orders to the access
Signature (current carrier)	:	Dat	te:
Name (PRINT):			
Tel.:			

SERIES OF ITU-T RECOMMENDATIONS

Series A	Organization of the work of ITU-T
Series B	Means of expression: definitions, symbols, classification
Series C	General telecommunication statistics
Series D	General tariff principles
Series E	Overall network operation, telephone service, service operation and human factors
Series F	Non-telephone telecommunication services
Series G	Transmission systems and media, digital systems and networks
Series H	Audiovisual and multimedia systems
Series I	Integrated services digital network
Series J	Cable networks and transmission of television, sound programme and other multimedia signals
Series K	Protection against interference
Series L	Construction, installation and protection of cables and other elements of outside plant
Series M	TMN and network maintenance: international transmission systems, telephone circuits, telegraphy, facsimile and leased circuits
Series N	Maintenance: international sound programme and television transmission circuits
Series O	Specifications of measuring equipment
Series P	Telephone transmission quality, telephone installations, local line networks
Series Q	Switching and signalling
Series R	Telegraph transmission
Series S	Telegraph services terminal equipment
Series T	Terminals for telematic services
Series U	Telegraph switching
Series V	Data communication over the telephone network
Series X	Data networks and open system communications
Series Y	Global information infrastructure and Internet protocol aspects
Series Z	Languages and general software aspects for telecommunication systems